AUSTAL 30



PRINCIPAL DIMENSIONS

Length overall	30.0 metres
Length (waterline)	26.22 metres
Beam (moulded)	8.70 metres
Depth (moulded)	3.26 metres
Hull draft (approx)	1.11 metres
PAYLOAD AND CAPACITIES	
Passengers	140
Crew	8
Fuel	6,000 litres
PROPULSION	
Main engines	2 x MTU 12V 396 TE74L 1,499 kW @ 1,915 rpm
Gearboxes	2 x ZF BW465
Waterjets	2 x KaMeWa 56 SII
PERFORMANCE (with Ride Control fitted)	
Speed (12 t DWT, 100% MCR)	33 knots
Fuel consumption (approx) @ 90% MCR	720 litres/hour

CLASSIFICATION

JG (Japanese Ministry of Transport)





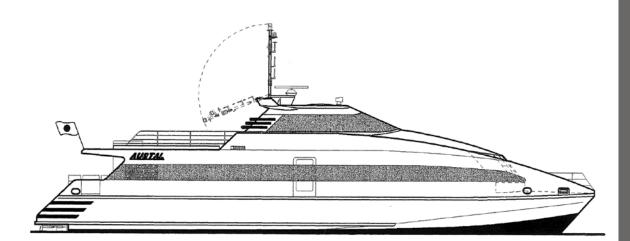




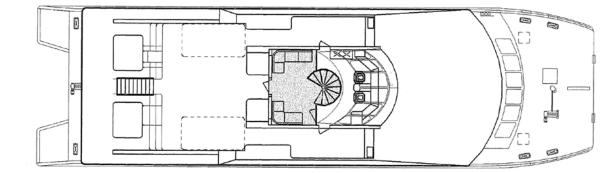
'MARINEVIEW'

AUSTAL 30

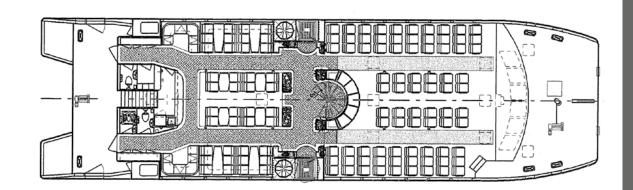
Vessel type: 30m High Speed Passenger Catamaran



PROFILE



UPPER DECK



MAIN DECK



YARD NO: 58 "MARINEVIEW"

DESTINATION: JAPAN

www.austal.com

SHIPS • SYSTEMS • SUPPORT